


REMOTE up to 100m 15" Resistive touchscreen monitor



WEIGHT

MONITOR

DISPLAY	
TFT TYPE	15" TFT LCD
MAX RESOLUTION	1024x768
LUMINANCE	300 cd/m ²
CONTRAST RATIO	600:1
VIEW ANGLE	80°/80°/80°/80° (L/R/U/D)
MAX COLORS	16.7 Millions
TOUCH TYPE	Five wire resistive
EXTERNAL I/O AND (CABLE

MAX COLORS	16.7 Millions	
TOUCH TYPE	Five wire resistive	
EXTERNAL I/O AND CABLE		
CONNECTION	Cat5e/6/7 cable up to 100m	
REMOTE INPUT	Ethernet cable connector	
USB PORTS	1x USB 2.0, 1x USB 2.0 on frontal panel	
SUPPLY CONNECTION	24 VDC terminal block	
POWER SYSTEM		
RATED INPUT VOLTAGE	24 VDC	
INPUT VOLTAGE LIMIT	22-32 VDC	
POWER	15 \\/	

C E ROHS	
MECHANICAL	
DIMENSIONS (WxHxD)	390x315x59 mm (15.4x12.4x2.3 in)

4.0 Kg

FRONT PANEL	Anodized aluminum	
CHASSIS	SECC steel (galvanized)	
MOUNTING TYPE	Panel mounting with retaining clips or VESA 100	
ENVIRONMENT		
OPERATING TEMPERATURE	0~50°C (32~122°F)	
STORAGE TEMPERATURE	-20 ~ 60 °C (-4 ~ 140 °F)	
OPERATING HUMIDITY	10 ~ 95 % @ 40°C (non-condensing)	
FRONT PANEL PROTECTION	IP66	
EMC	CE	
SAFETY	CE	

TRANSMITTER

CONSUMPTION

15 W

EXTERNAL I/O AND CABLE	
CONNECTION	Cat5e/6/7 cable up to 100m
REMOTE OUTPUT	Ethernet cable connector
SUPPLY CONNECTION	24 VDC terminal block
POWER SYSTEM	
RATED INPUT VOLTAGE	24 VDC
INPUT VOLTAGE LIMIT	15-35 VDC
POWER CONSUMPTION	2.5 W



MECHANICAL



DIMENSIONS (WxHxD)	115x65x40 mm (4.5x2.6x1.6 in)
WEIGHT	0.2 Kg
CHASSIS	Painted steel
MOUNTING TYPE	DIN RAIL mounting, FLAT mounting
ENVIRONMENT	
ENVIRONMENT OPERATING TEMPERATURE	0~45°C (32~123°F)
	0 ~ 45 °C (32 ~ 123 °F) -20 ~ 70 °C (-4 ~ 158 °F)

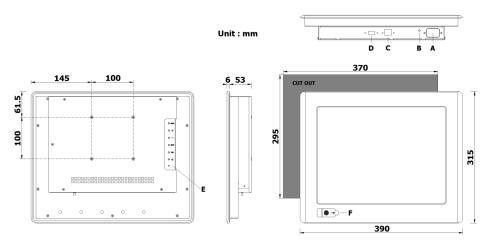
CE

CE

EMC SAFETY



REMOTE up to 100m 15" Resistive touchscreen monitor

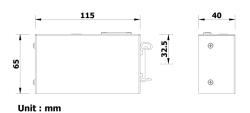


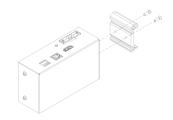
MONITOR Dimensions - I/O View:

A - Supply Connector D - USB 2.0

E - OSD Keyboard

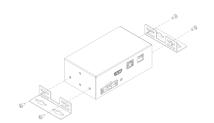
- LAN Remote Receiver F - USB 2.0 (frontal port)



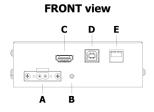


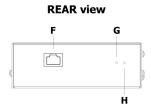
DIN RAIL mounting (included in the package)





FLAT mounting (included in the package)





TRANSMITTER Dimensions - I/O View - Mounting types:

- Supply Connector (24VDC) E - Channel ID

B - Ground Connector **F** - LAN Remote Transmitter

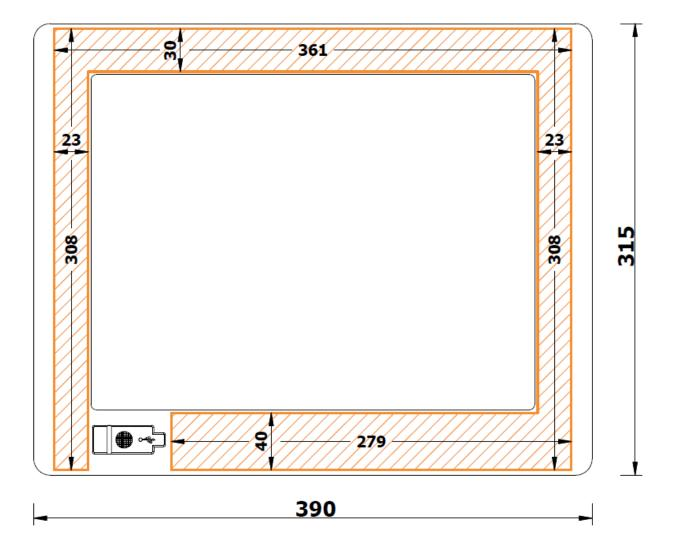
C - HDMI
 G - Link LED
 D - USB 2.0
 H - Power LED



REMOTE up to 100m 15" Resistive touchscreen monitor

FRONTAL PANEL OPTIONAL Frontal panel graphic customization area for logo¹

Unit: mm



¹To go on with the frontal panel customization, we need the vectorial logo and the logo spot on the panel. Later we will send you a preview to be confirmed.